Beneficial knockouts in *Escherichia coli* for producing hydrogen from glycerol

Kien Trung Tran • Toshinari Maeda • Viviana Sanchez-Torres • Thomas K. Wood

Received: 11 September 2014/Revised: 12 December 2014/Accepted: 14 December 2014 © Springer-Verlag Berlin Heidelberg 2015

Abstract Glycerol is an inexpensive and abundant source for biofuel production on a large scale. Escherichia coli is a robust bacterium for producing hydrogen; however, its hydrogen productivity from glycerol is low. In this study, we conducted random transposon mutagenesis to identify uncharacterized genes whose inactivation is beneficial for hydrogen production from glycerol. Through screening, four mutant strains were found that are able to have from 1.3- to 1.6-fold higher hydrogen productivity (µmol H₂/mg protein) than that of their parent strain (p<0.05). These mutations were identified as aroM, gatZ, ycgR, and yfgI. The hydrogen yield (mol H₂/mol glycerol consumed) of the aroM, gatZ, vcgR, and yfgI strains was 1.7-, 1.4-, 2.4-, and 2.1-fold higher than that of their parent strain, respectively. Moreover, a single disruption in these genes resulted in a faster cell growth and glycerol consumption under anaerobic conditions. In E. coli, AroM is predicted to be involved in the shikimate pathway, GatZ is tagatose-1,6-bisphosphate aldolase 2 which converts dihydroxyacetone phosphate to 1,6-biphosphate, and YcgR

Introduction

coli · Transposon mutagenesis

Fossil fuels such as oil and coal are forecasted to be depleted in the next 50–100 years, while the global thirst for energy will only increase. Biofuels are considered an ideal alternative because they can be easily and renewably produced from available and inexpensive biomass sources such as byproducts or wastes released from agricultural and industrial practices. Among biofuels, hydrogen is attractive because it does not evolve into greenhouse gases or other pollutants after combustion. Furthermore, hydrogen has 2.75-fold higher energy content compared to fossil fuel (Das and Veziroğlu 2001; Kim and Kim 2011).

acts as a molecular brake limiting the swimming speed and

ATP consumption. So far, the function of YfgI in general and

in hydrogen production in particular remains unknown.

Keywords Glycerol · Hydrogen production · Escherichia

As a result of an increasing demand for biodiesel production, the global production of crude glycerol is expected to continue to increase (Anand and Saxena 2012). Meanwhile, the industrial purification of glycerol is likely not economically viable, since the surplus of crude glycerol has negatively impacted the glycerol market in recent years (Dobson et al. 2012; Yang et al. 2012). Moreover, crude glycerol from biodiesel production contains high amounts of salt, methanol, and soap that would be a burden to the environment (Hansen et al. 2009). Therefore, to assure the sustainable development of the biodiesel industry, crude glycerol as well as other byproducts from the biodiesel production should be utilized as a feedstock

K. T. Tran · T. Maeda (⊠)

Department of Biological Functions Engineering, Graduate School of Life Science and Systems Engineering, Kyushu Institute of Technology, 2-4 Hibikino, Wakamatsu-ku, Kitakyushu, Fukuoka 808-0196, Japan e-mail: toshi.maeda@life.kyutech.ac.jp

T. Maeda

Research Center for Advanced Eco-fitting Technology, Kyushu Institute of Technology, 2-4 Hibikino, Wakamatsu-ku, Kitakyushu, Fukuoka 808-0196, Japan

V. Sanchez-Torres

Escuela de Ingeniería Química, Universidad Industrial de Santander, A.A. 678, Bucaramanga, Santander, Colombia

T. K. Wood

Department of Chemical Engineering, Pennsylvania State University, University Park, PA 16802-4400, USA

Published online: 08 January 2015



for other chemicals. In fact, dozens of studies have been recently conducted with the goal of converting crude glycerol into other value-added chemicals and biofuels. Of these, glycerol has been intensively used for hydrogen production via anaerobic fermentation (Blankschien et al. 2010; Clomburg and Gonzalez 2011, 2013; Mazumdar et al. 2013; Murarka et al. 2008; Tokumoto and Tanaka 2012; Tran et al. 2014; Trinh and Srienc 2009).

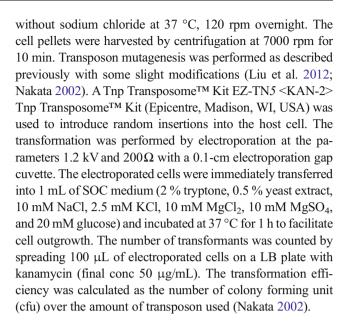
Escherichia coli is a potential microorganism for hydrogen production at the industrial scale because it can sustain a high growth rate, requires simple technology, and could achieve a high hydrogen yield and production (Maeda et al. 2007, 2008a; Shams Yazdani and Gonzalez 2008; Tran et al. 2014). Although the genome of E. coli is well characterized, only 54 % is experimentally determined, while the rest is either uncharacterized or computationally predicted (Riley et al. 2006). The metabolic flux of E. coli has been gradually elucidated and more new genes have been characterized (Blattner 1997; Gonzalez et al. 2008; Maeda et al. 2007; Sanchez-Torres et al. 2013). More recently, some pseudogenes which are regarded as nonfunctional DNA sequences and uncharacterized genes were determined to play a role in hydrogen production in E. coli (Mohd Yusoff et al. 2013). Hence, there is a gap in the current knowledge of the unknown metabolic pathways or genes related to hydrogen production of E. coli under glycerol metabolism. In addition, anaerobic growth of E. coli in the presence of glycerol is quite low (Hu and Wood 2010; Tran et al. 2014) unlike that of glucose (Maeda et al. 2007, 2008a).

Transposon mutagenesis is considered a powerful genetic tool to create random mutant strains, and this method has been intensively applied to characterize the function of unknown genes in various microorganisms (Ahmed 1985; Hamer et al. 2001; Liu et al. 2012; Nakata 2002; Pannekoek et al. 1980). In fact, random transposon mutagenesis has been used in various hydrogen-producing microorganisms such as *Pantoea agglomerans*, *Rhodobacter*, or *Rhodovulum sulfidophilum* to identify beneficial knockouts for hydrogen production, and this approach has gained momentum (Cai and Wang 2014; Liu et al. 2012; Ma et al. 2012a). Based on the aforementioned issues, this study aims to identify uncharacterized genes that are beneficial for hydrogen production in *E. coli* under glycerol metabolism by applying random transposon mutagenesis and screening.

Materials and methods

Random transposon mutagenesis

A single colony of *E. coli* BW25113, which is obtained from Yale Coli Genetic Stock Center (New Heaven, USA) (Table 1), was inoculated in Luria-Bertani (LB) medium



Preliminary screening of hydrogen production

The hydrogen assay was conducted anaerobically. A sealed crimp top vial (68 mL) which was sparged with nitrogen gas for 5 min was used for the fermentation with the rationale being that the fastest growing cells on glycerol would be selected. About 100 μL of electroporated cells were added into five separated sealed crimp top vials containing 20 mL of glycerol minimal medium (Murarka et al. 2008) supplemented with 50 $\mu g/mL$ of kanamycin and incubated at 37 °C, 120 rpm for 2 days. The fermentation batches were successively cultured for five passages for mutant enrichment. In the final step, the fermentation broths were stocked and kept at -80 °C for screening purposes.

Single colonies were obtained by streaking the adapted culture stock onto LB plates containing kanamycin and were incubated overnight at 37 °C. To prevent missing any beneficial mutants for hydrogen production, the Taro Yamane formula was applied to calculate the population sample or the numbers of single mutant strain needed for investigation with the level of significance of 0.1 (Yamane 1967). A single *E. coli* strain was randomly selected for screening hydrogen production (below).

Identification of insertion site

The candidate mutant strains were cultivated overnight in LB medium containing kanamycin (50 μ g/mL). Cell pellets were harvested and then the chromosomal DNA was extracted by UltraCleanTM Microbial DNA Isolation Kit (Mo Bio Laboratories, Inc., Carlsbad, CA, USA). A two-round arbitrary PCR with some modifications was consecutively conducted to amplify the transposon flanking site (Das et al. 2005; Knobloch et al. 2003; Ma et al. 2012b). The arbitrary, internal



and external primers used are listed in Table 1. First round arbitrary PCR (PCR1) was conducted using the arbitrary primer 1 together with the internal primer under the following conditions: 94 °C for 5 min; 6 cycles of 94 °C for 30 s, 30 °C for 30 s, for 72 °C 1.5 min; 30 cycles of 94 °C for 30 s, 58 °C for 30 s, and 72 °C for 1.5 min; and 72 °C for 5 min. Samples were held at 4 °C. The PCR1 product was purified by QIAquick PCR Purification Kit (Qiagen, Hilden, Germany). About 100 ng of purified PCR1 was used as the DNA template for the second round PCR (PCR2), where the arbitrary primer 2 and the external primer were used with the following conditions: 95 °C for 1 min; 30 cycles of 95 °C for 30 s, 65 °C for 30 s, and 72 °C for 1.5 min; and 72 °C for 4 min.

The PCR2 products were run on 0.8 % agarose gel at 100 V for 25 min. A single band with a target size from 700 to 1200 base pairs was subjected for gel cutting. QIAquick Gel Extraction Kit (Qiagen, Hilden, Germany) was used for gel extraction. The extracted DNA fragment was then run on 0.8 % agarose gel to assure that only a single band was attained prior to the DNA sequencing. A basic local alignment search tool (BLAST) from NCBI (http://www.ncbi.nlm.nih.gov/) (Wheeler and Bhagwat 2007) and Ecogene (http://www.

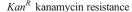
ecogene.org) (Zhou and Rudd 2013) were mutually used for the alignment between the chromosomal DNA sequence of the amplified fragment and the genome database of *E. coli* strain, respectively. Only alignments with a high score value (above 98 % of similarity) were considered for the hydrogen confirmation and other analysis.

Hydrogen assay, growth condition, and confirmation

Based on the nucleotide BLAST (blastn) results, the candidate strains were obtained from the Keio library (National Institute of Genetics, Japan) as listed in the Table 1. These Keio strains were used to investigate their hydrogen production from glycerol. Minimal glycerol medium at pH 7.5 was used for both screening and confirmation of hydrogen production. Details of the hydrogen assay, growth condition, and medium were previously reported (Tran et al. 2014). Due to the requirement of a large sample population for parametric data analysis, hydrogen production of each strain was conducted for 10 independent batches. A test of analysis of variance (ANOVA) and Tukey post hoc with the significance level of 0.05 were conducted using a Statistical Package for the Social

Table 1 Strains and primers used in this study

Strains and primers	Genotype/description	Sources		
Strains				
BW25113	F ⁻ Δ (araD-araB)567 Δ lacZ4787(::rrnB-3) λ ⁻ rph-1 Δ (rhaD-rhaB)568hsdR514	Yale Coli Genetic Stock Center		
BW25113 $\Delta aroM\Omega kan^R$	Defective in shikimate kinase II	Baba et al. (2006)		
BW25113 $\Delta garR\Omega kan^R$	Defective in tartronate semialdehyde reductase	Baba et al. (2006)		
BW25113 $\Delta gatY\Omega kan^R$	Defective in tagatose-1,6-bisphosphate aldolase 2	Baba et al. (2006)		
BW25113 $\Delta gatZ\Omega kan^R$	Defective in tagatose-1,6-bisphosphate aldolase 2	Baba et al. (2006)		
BW25113 $\Delta pitA\Omega kan^R$	Defective in tellurite importer; phosphate/arsenate + symporter	Baba et al. (2006)		
BW25113 $\Delta ycgR\Omega kan^R$	Defective in flagellar velocity braking protein, c-di-GMP-regulated	Baba et al. (2006)		
BW25113 $\Delta y fg I \Omega kan^R$	Defective in nalidixic acid resistance protein	Baba et al. (2006)		
BW25113ΔyfhKΩkan ^R	Defective in sensor protein kinase regulating glmY sRNA in a two-component system with response regulator GlrR	Baba et al. (2006)		
BW25113 $\Delta yjhU\Omega kan^R$	Defective in putative DNA-binding transcriptional regulator	Baba et al. (2006)		
Primers				
Arbitrary primer 1	5'-GGCCAGGCCTGCAGATGATGNNNNNNNN NNGTAT-3'	Ma et al. (2012b)		
Arbitrary primer 2	5'-GGCCAGGCCTGCAGATGATG-3'	Ma et al. (2012b)		
Internal primer	5'-CTGGCAGAGCATTACGCTGACTTGAC-3'	This study		
External primer 5'-ACCTACAACAAAGCTCTCATCAACC-3'		EZ-Tn5 TM <kan-2> Tnp TransposomeTM Kit, Epicenter</kan-2>		





Sciences (SPSS) software (IBM, USA) to determine whether there is any difference among the strains regarding hydrogen production.

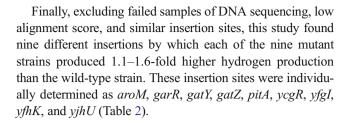
Quantification of organic acids, glycerol, and ethanol

Prior to the quantifications, the fermentation broth was filtered by a 0.2-um membrane (Sartorious, Göttingen, Germany) to remove cells. A high-performance liquid chromatograph (8 mm×300 mm, Shimadzu Co., Tokyo, Japan) using a Shim-Pack SCR-102H column and a CDD-6A electric conductivity detector was used to quantify organic acids; 5 mM ptoluenesulfonic acid monohydrate with a flow rate of 0.8 mL/ min was used as the mobile phase (Maeda et al. 2009; Tran et al. 2014). To determine the glycerol consumption and yield, glycerol was quantified after 24, 48, 72, and 96 h of fermentation by the Free Glycerol Reagent Kit (Sigma, St. Louis, MO, USA). Ethanol was measured by GC 2025 gas chromatograph using CHP20-M25-025 capillary column (Shimadzu, Tokyo, Japan) (Sanchez-Torres et al. 2013; Tran et al. 2014). Data were collected from and represented as the mean of at least three biological replicate samples in each experiment.

Results

Random mutagenesis, preliminary screening, DNA sequencing, and BLAST analysis

The transposon Tn5 was successfully introduced into the genome of the strain E. coli BW25113. After 16 h of incubation at 37 °C, the numbers of cfu were roughly 3200 cfu/mL. The transformation efficiency was 1.6×10^5 cfu/µg. By applying the Taro Yamane formula with the significance level of 0.1, the population sample needed for the screening was 97. In other words, 97 individual colonies were required for the screening of hydrogen production. In fact, over 100 different colonies were randomly selected for screening of hydrogen production from glycerol. In the preliminary screening of hydrogen production, this study found over 30 single colonies that likely produced higher hydrogen than their parent strain. Besides, we also found some mutant strains whose hydrogen productions were significantly lower than that of strain BW25113 (data not published). Such strains were subjected for identification of the insertion site via arbitrary PCR and DNA sequencing. After two rounds of arbitrary PCR and gel extraction, single amplified DNA fragments containing kanamycin flanking sequence were obtained and ready for the DNA sequencing. Empirically, DNA template samples were successfully sequenced when the size ranges from 700 to 1200 base pairs.



Confirmation of hydrogen production, glycerol consumption, and cell growth

The nine candidate strains selected from the preliminary screening were attained from the Keio library (Japan) and their hydrogen production ability was confirmed. Due to a small difference between the mutant strains and the wild-type strain in terms of hydrogen production, about 10 independent fermentation batches were conducted for each strain. Prior to the data analysis, to assure the consistency of the data, the outliers were removed. Additionally, the Kolmogorov-Smirnov test was conducted which indicated that the data were normally distributed and ready for parametric data analyses (p>0.05).

A test of ANOVA and Tukey post hoc analysis were conducted to judge whether these differences were statistically significant or not. The statistical analysis showed that the hydrogen productivity of four out of the nine candidate strains, namely aroM, gatZ, ycgR, and yfgI, were statistically significantly different from that of the wild-type strain (p<0.05) (Table 2). Although they had higher hydrogen production than the wild-type strain, strains garR, gatY, pitA, yfhK, and yjhU were not statistically different from BW25113 (p>0.05). In other words, a single disruption in garR, gatY, pitA, yfhK, and yjhU was not beneficial for hydrogen production in E. coli from glycerol.

Among the mutant strains whose hydrogen productivity was significantly different from their parent strain, *aroM* has the highest hydrogen productivity—1.6-fold higher than that of the wild-type strain. Interestingly, all mutant strains grew anaerobically from 1.2- to 1.3-fold faster than their parent strain (Table 2). Hence, the respective disruptions were not only beneficial for hydrogen production, but also for biomass synthesis, which is an advantage for overcoming low cell growth during glycerol metabolism (Gonzalez et al. 2008; Murarka et al. 2008; Poladyan et al. 2013).

The kinetics of hydrogen production shows that strains *aroM*, *gatZ*, *ycgR*, and *yfgI* gradually increased their production over time and almost reached the maximum level by 96 h of fermentation. While strain *aroM* has the highest hydrogen production during the early log phase (after 48 h), strain *gatZ* was likely most active during the middle log phage or after 72 h (Fig. 1).

Under anaerobic conditions, strains *aroM*, *gatZ*, *ycgR*, and *yfgI* grew steadily and likely reached the log phase after 72 h.



Table 2 Hydrogen production of E. coli strains under glycerol metabolism after 24 h of anaerobic fermentation

Strains	H ₂ productivity ^a		Growth rate (1/h) ^b			
	μmol H ₂ /mg protein	Relative	Aerobic	Relative	Anaerobic	Relative
BW25113	31±6	1	0.32±0.01	1	0.018	1
aroM	49±8*	1.6	0.24	0.8	0.023 ± 0.001	1.3
garR	38±7	1.2	0.25	0.8	0.014 ± 0.001	1
gatY	35±6	1.1	0.28	0.9	0.015 ± 0.001	1
gatZ	46±7*	1.5	0.41 ± 0.01	1.3	0.024 ± 0.001	1.3
pitA	37±2	1.2	0.23	0.7	0.017	1.1
ycgR	41±8*	1.3	0.28	0.9	0.022	1.2
yfgI	44±9*	1.4	0.22	0.7	$0.022\!\pm\!0.001$	1.2
yfhK	40 ± 12	1.3	0.37	1.1	0.016 ± 0.001	1.1
yjhU	36 ± 6	1.1	0.2	0.6	$0.017 {\pm} 0.001$	1.1

^a Hydrogen fermentation was conducted anaerobically in minimal glycerol pH 7.5 at 37 °C. Calculation of hydrogen productivity and statistical analysis were mentioned in the "Materials and methods" section. The asterisk symbol indicates the statistical significance at the 0.05 level

Unlike the parent strain, all the mutant strains reached the stationary phase after 72 h of fermentation. Additionally, four mutant strains with higher hydrogen productivity also consumed glycerol in a faster manner compared to the strain BW25113. After 96 h of fermentation, about 60 % of glycerol was consumed (Fig. 2).

Hydrogen yield

All strains whose hydrogen productivities were statistically significantly higher than those of the wild-type strain were analyzed for glycerol consumption. Hence, glycerol quantification was conducted for the four mutant strains: *aroM*, *gatZ*,

ycgR, and yfgI (Table 3). Consistent with previous studies, the hydrogen yield of the wild-type strain was about 0.2 mol $\rm H_2$ produced per mol of glycerol consumed (Tran et al. 2014). Among the four strains, the ycgR mutant had the highest hydrogen yield—0.49 mol $\rm H_2/mol$ glycerol consumed (Table 3). Even though the hydrogen yield of the four mutant strains were far lower than the theoretical maximum of 1 mol $\rm H_2$ formed per 1 mol glycerol consumed, these results are a considerable improvement in E. coli under glycerol fermentation; however, this yields less than for the best engineered strain, BW25113 Δ frdC ldhA fdnG ppc narG mgsA hycA which produces 0.67 mol $\rm H_2/mol$ glycerol after 24 h under the same condition (Tran et al. 2014).

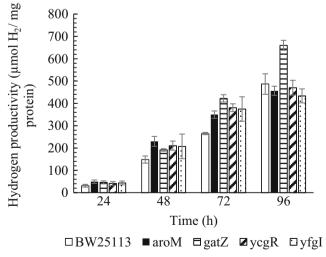


Fig. 1 Kinetics of hydrogen production of strains BW25113, aroM, gatZ, ycgR, and yfgI during 96 h of fermentation. Data represent the mean of three independent cultures; *error bars* represent standard deviation of the mean

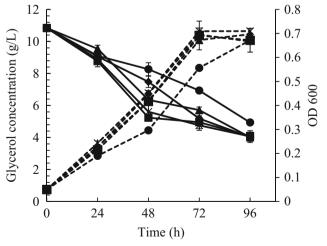


Fig. 2 The kinetics of glycerol consumption (straight line) and cell growth (dashed line). Strain BW25113 (round), aroM (rectangular), gatZ (diamond), ycgR (triangle), and yfgI (asterisk). The data present the mean and standard deviation of at least three independent cultures



^b Data represent the mean and standard deviation of three independent cultures. Growth rate of all strains was measured aerobically under minimal glycerol medium pH 7.5 at 37 °C

Organic acids and ethanol production

Together with hydrogen, ethanol, formate, and acetate were the main products during the glycerol metabolism. In fact, formate is the precursor of hydrogen production in that it is converted into hydrogen and carbon dioxide by the formate hydrogen lyase complex system (FHL) and the formate dehydrogenase (encoded by *fdhF*) (Axley et al. 1990; Bagramyan et al. 2002; Enoch and Lester 1975). Results from the organic acid measurements showed that a higher level of formate was detected in the fermentation broth of the mutant strains compared with that of the parent strain (Table 4, Fig. 3a). The results suggest that all four mutant strains, *aroM*, *gatZ*, *ycgR*, and *yfgI*, produced more formate than the wild-type strain during the fermentation.

Similar to previous studies, the wild-type strain produced more ethanol and somewhat slightly higher acetate than the mutant strains (Table 4, Fig. 3b) (Tran et al. 2014). This result is understandable since the intermediate products in the mutant strains were directed toward hydrogen production; thus, a reduced amount was converted into other end products such as ethanol and acetate.

Discussion

Generally, the metabolism of *E. coli* is rather complicated and the metabolites vary with each carbon source. Regarding hydrogen production, some knockouts are beneficial under glucose metabolism but they are not necessarily beneficial for glycerol or other carbon sources (Maeda et al. 2008a; Tran et al. 2014). With persistent effort, the metabolic pathway of *E. coli* for producing hydrogen has been gradually elucidated. Recently, hydrogen production in *E. coli* has been improved by applying metabolic engineering and by optimizing the fermentation conditions (Kim et al. 2006, 2009; Kim and Kim 2011; Maeda et al. 2007; Shams Yazdani and Gonzalez 2008; Tran et al. 2014). For example, in our previous study, we were able to create an engineered *E. coli* strain, BW25113 Δ*frdC ldhA fdnG ppc narG mgsA hycA*, which produced 5-

 Table 3
 Hydrogen yields after 24 h of anaerobic fermentation

Strain	Hydrogen yield (mmol H ₂ /mmol glycerol)	Relative
BW25113	0.20±0.03	1
aroM	0.34 ± 0.09	1.7
gatZ	0.29 ± 0.06	1.4
ycgR	0.5 ± 0.2	2.4
yfgI	0.41	2.1

Data present the mean and the standard deviation of at least three independent cultures



Table 4 Productivity of some end products after 24 h of anaerobic fermentation^a

Strain	Productivity (µmol product/mg protein)				
	Ethanol	Formate	Acetate		
BW25113	443±26	165±2	31.5±0.5		
aroM	260 ± 67	195±4	30.5 ± 0.7		
gatZ	252±67	194±6	31.9 ± 0.7		
ycgR	296 ± 62	201±6	29.6 ± 0.5		
yfgI	168±55	185±5	25±2		

Data represent the mean and standard deviation of at least three independent cultures

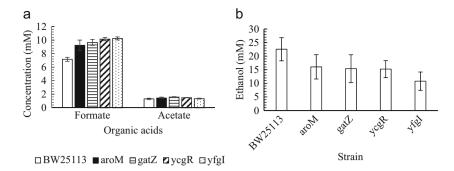
fold higher hydrogen yield than the parent strain, and this strain could reach the theoretical maximum of 1 mol $\rm H_2$ formed per 1 mol of glycerol consumed after 48 h of fermentation (Tran et al. 2014). However, the hydrogen production of $E.\ coli$ from glycerol is not yet industrially viable due to a slow cell growth and glycerol consumption. Therefore, additional effort to enhance hydrogen production in $E.\ coli$ is necessary to overcome the emerging issues of overproduced glycerol and an increasing demand for renewable and clean energy.

In other aspects, controlling the metabolism of *E. coli* remains a challenge since only half of the genome of this species has been empirically characterized (Riley et al. 2006). Thus, there is potential to find out unknown genes or metabolic routes that are beneficial for hydrogen production. In addition to the well-characterized genes that play a critical role in hydrogen production, the current research aimed to find uncharacterized genes via random transposon mutagenesis.

A higher accumulation of formate together with a higher hydrogen production of the four mutant strains suggests that the deletions in *aroM*, *gatZ*, *ycgR*, and *yfgI* lead to an increase in the conversion of glycerol to formate. Therefore, the mutant strains were able to produce more hydrogen than the wild type. Consistent with previous studies, formate accounted for the highest amount of detected organic acids. It is unknown why formate accumulation occurs in glycerol metabolism but not in glucose metabolism (Sanchez-Torres et al. 2013; Tran et al. 2014; Zhang et al. 2010). Perhaps in glycerol metabolism, formate is highly excreted from the intracellular to the extracellular by the formate transporter (encoded by *focA*). In turn, a high level of formate was detected.

To our knowledge, *aroM* is cotranscribed with *aroL* which is required for the synthesis of shikimate kinase II. In general, the phosphoenol pyruvate is converted into shikimate that is a precursor of aromatic compounds (Ely and Pittard 1979; Herrmann 1995) (Fig. 4). Thus, blocking the shikimate pathway would result in an increase of phosphoenol pyruvate, and logically, more intermediates are available for the synthesis of formate. A higher level of accumulated formate detected in the

Fig. 3 Production of organic acids (a) and ethanol (b) after 24 h of fermentation. Data represent the mean of three independent cultures; *error bars* represent 1 standard deviation of the mean



fermentation broth of *aroM* mutant strain is evidence for this argument (Table 4, Fig. 3a). However, so far, the function of *aroM* in the metabolic pathway is not experimentally characterized (DeFeyter and Pittard 1986).

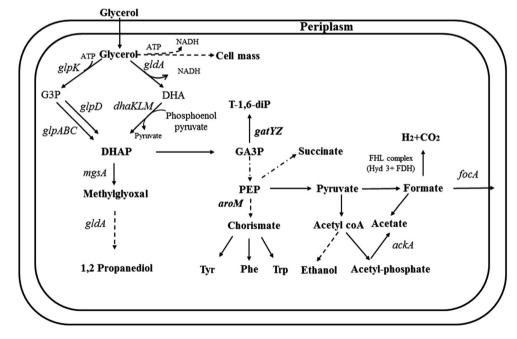
gatYZ encodes for the tagatose-1,6-bisphosphate aldolase, which catalyzes D-tagatofuranose 1,6-bisphosphate into dihydroxyacetone phosphate and D-glyceraldehyde 3-phosphate (Brinkkötter et al. 2002; Nobelmann and Lengeler 1995, 1996; Reizer et al. 1996). Blocking the pathway to the synthesis of tagatose-1,6-bisphosphate aldolase 2 (encoded by gatYZ) was shown to enhance hydrogen in E. coli (Hu and Wood 2010). However, in this study, a disruption in gatY did not make any significant difference in hydrogen production. In general, gatY requires gatZ for full activity and stability of adolases (Brinkkötter et al. 2002). Moreover, due to a considerable higher hydrogen production and growth rate, gatZ likely plays a bigger role than gatY does in the glycerol metabolism.

YcgR controls flagella motility in enterobacteria (Ko and Park 2000). It is predicted that the interaction between the YcgR-c-di-GMP complex and the flagella motor results in an

impairment to the motility. Therefore, inactivation of *ycgR* enhances motility in the *hns*-deficient cell (Girgis et al. 2007; Ko and Park 2000). In other words, the c-di-GMP-binding protein YcgR acts as a backstop brake in enterobacter (Armitage and Berry 2010; Boehm et al. 2010; Paul et al. 2010). In this study, it is not clear why a disruption in *ycgR* led to an increase in hydrogen production. YfgI is an uncharacterized protein and the *yfgI* mutant is sensitive to the nalidixic acid, which is a DNA-damaging agent (Škunca et al. 2013). Hence, our knowledge about the *yfgI*-encoding protein and its role remains insufficient and it should be determined in future studies.

Hydrogen production of *E. coli* can be further improved by various methods such as controlling the pH and atmospheric condition and metabolic and protein engineering (Durnin et al. 2009; Kim et al. 2006; Maeda et al. 2008a, b; Sanchez-Torres et al. 2009; Tran et al. 2014; Trchounian et al. 2011). Undoubtedly, the findings of four new genes in this study could significantly contribute to the enhancement of hydrogen production in *E. coli*.

Fig. 4 The metabolic pathway of *E. coli* under glycerol metabolism (Altaras and Cameron 1999; Bongaerts et al. 2001; Chao et al. 1993; Cooper 1984; Gonzalez et al. 2008; Herrmann 1995; Hu and Wood 2010; Saikusa et al. 1987; Tran et al. 2014; Truniger and Boos 1994). *DHA* dihydroxylacetone, *DHAP* dihydroxylacetone phosphate, *G3P* glycerol-3-phosphate, *G3AP* glyceraldehyde-3-phosphate, *PEP* phosphoenol pyruvate, *T-1,6-diP* tagarose-1,6-diphosphate





Acknowledgments The authors would like to thank the Japan Student Services Organization for providing the scholarship of K. T. Tran during this study. This research was supported by the JGC-S Scholarship Foundation. Many thanks to the NBRP-*E. coli* at the National Institute of Genetics (Japan) for providing Keio mutant strains.

Conflict of interest We declare that we do not have any conflict of interest.

References

- Ahmed A (1985) A rapid procedure for DNA sequencing using transposon-promoted deletions in *Escherichia coli*. Gene 39(2–3): 305–310
- Altaras NE, Cameron DC (1999) Metabolic engineering of a 1,2propanediol pathway in *Escherichia coli*. Appl Environ Microbiol 65(3):1180–1185
- Anand P, Saxena RK (2012) A comparative study of solvent-assisted pretreatment of biodiesel derived crude glycerol on growth and 1,3propanediol production from *Citrobacter freundii*. N Biotechnol 29(2):199–205
- Armitage JP, Berry RM (2010) Time for bacteria to slow down. Cell 141(1):24–26
- Axley MJ, Grahame DA, Stadtman TC (1990) Escherichia coli formatehydrogen lyase. Purification and properties of the seleniumdependent formate dehydrogenase component. J Biol Chem 265(30):18213–18218
- Baba T, Ara T, Hasegawa M, Takai Y, Okumura Y, Baba M, Datsenko KA, Tomita M, Wanner BL, Mori H (2006) Construction of Escherichia coli K-12 in-frame, single-gene knockout mutants: the Keio collection. Mol Syst Biol 2:2006 0008
- Bagramyan K, Mnatsakanyan N, Poladian A, Vassilian A, Trchounian A (2002) The roles of hydrogenases 3 and 4, and the F₀F₁-ATPase, in H₂ production by *Escherichia coli* at alkaline and acidic pH. FEBS Lett 516(1–3):172–178
- Blankschien MD, Clomburg JM, Gonzalez R (2010) Metabolic engineering of *Escherichia coli* for the production of succinate from glycerol. Metab Eng 12(5):409–419
- Blattner FR (1997) The complete genome sequence of *Escherichia coli* K-12. Science 277(5331):1453–1462
- Boehm A, Kaiser M, Li H, Spangler C, Kasper CA, Ackermann M, Kaever V, Sourjik V, Roth V, Jenal U (2010) Second messengermediated adjustment of bacterial swimming velocity. Cell 141(1): 107–116
- Bongaerts J, Krämer M, Müller U, Raeven L, Wubbolts M (2001) Metabolic engineering for microbial production of aromatic amino acids and derived compounds. Metab Eng 3(4):289–300
- Brinkkötter A, Shakeri-Garakani A, Lengeler JW (2002) Two class II Dtagatose-bisphosphate aldolases from enteric bacteria. Arch Microbiol 177(5):410–419
- Cai J, Wang G (2014) Photo-biological hydrogen production by an acid tolerant mutant of *Rhodovulum sulfidophilum* P5 generated by transposon mutagenesis. Bioresour Technol 154:254–259
- Chao Y, Patnaik R, Roof WD, Young RF, Liao JC (1993) Control of gluconeogenic growth by pps and pck in Escherichia coli. J Bacteriol 175(21):6939–6944
- Clomburg JM, Gonzalez R (2011) Metabolic engineering of *Escherichia* coli for the production of 1,2-propanediol from glycerol. Biotechnol Bioeng 108(4):867–879
- Clomburg JM, Gonzalez R (2013) Anaerobic fermentation of glycerol: a platform for renewable fuels and chemicals. Trends Biotechnol 31(1):20–28

- Cooper RA (1984) Metabolism of methylglyoxal in microorganisms. Annu Rev Microbiol 38(0066–4227):49–68
- Das D, Veziroğlu TN (2001) Hydrogen production by biological processes: a survey of literature. Int J Hydrog Energy 26(1):13–28
- Das S, Noe JC, Paik S, Kitten T (2005) An improved arbitrary primed PCR method for rapid characterization of transposon insertion sites. J Microbiol Methods 63(1):89–94
- DeFeyter RC, Pittard J (1986) Genetic and molecular analysis of aroL, the gene for shikimate kinase II in *Escherichia coli* K-12. J Bacteriol 165(1):226–232
- Dobson R, Gray V, Rumbold K (2012) Microbial utilization of crude glycerol for the production of value-added products. J Ind Microbiol Biotechnol 39(2):217–226
- Durnin G, Clomburg J, Yeates Z, Alvarez PJ, Zygourakis K, Campbell P, Gonzalez R (2009) Understanding and harnessing the microaerobic metabolism of glycerol in *Escherichia coli*. Biotechnol Bioeng 103(1):148–161
- Ely B, Pittard J (1979) Aromatic amino acid biosynthesis: regulation of shikimate kinase in *Escherichia coli* K-12. J Bacteriol 138(3):933-943
- Enoch HG, Lester RL (1975) The purification and properties of formate dehydrogenase and nitrate reductase from *Escherichia coli*. J Biol Chem 250(17):6693–6705
- Girgis HS, Liu Y, Ryu WS, Tavazoie S (2007) A comprehensive genetic characterization of bacterial motility. PLoS Genet 3(9):1644–1660
- Gonzalez R, Murarka A, Dharmadi Y, Yazdani SS (2008) A new model for the anaerobic fermentation of glycerol in enteric bacteria: trunk and auxiliary pathways in *Escherichia coli*. Metab Eng 10(5): 234–245
- Hamer L, DeZwaan TM, Montenegro-Chamorro MV, Frank SA, Hamer JE (2001) Recent advances in large-scale transposon mutagenesis. Curr Opin Chem Biol 5(1):67–73
- Hansen CF, Hernandez A, Mullan BP, Moore K, Trezona-Murray M, King RH, Pluske JR (2009) A chemical analysis of samples of crude glycerol from the production of biodiesel in Australia, and the effects of feeding crude glycerol to growing-finishing pigs on performance, plasma metabolites and meat quality at slaughter. Anim Prod Sci 49(2):154–161
- Herrmann KM (1995) The shikimate pathway as an entry to aromatic secondary metabolism. Plant Physiol 107(1):7–12
- Hu H, Wood TK (2010) An evolved *Escherichia coli* strain for producing hydrogen and ethanol from glycerol. Biochem Biophys Res Commun 391(1):1033–1038
- Kim D, Han S, Kim S, Shin H (2006) Effect of gas sparging on continuous fermentative hydrogen production. Int J Hydrog Energy 31(15):2158–2169
- Kim DH, Kim MS (2011) Hydrogenases for biological hydrogen production. Bioresour Technol 102(18):8423–8431
- Kim S, Seol E, Oh Y-K, Wang GY, Park S (2009) Hydrogen production and metabolic flux analysis of metabolically engineered *Escherichia coli* strains. Int J Hydrog Energy 34(17):7417–7427
- Knobloch JKM, Nedelmann M, Kiel K, Bartscht K, Horstkotte MA, Dobinsky S, Rohde H, Mack D (2003) Establishment of an arbitrary PCR for rapid identification of Tn917 insertion sites in Staphylococcus epidermidis: characterization of biofilm-negative and nonmucoid mutants. Appl Environ Microbiol 69(10): 5812–5818
- Ko M, Park C (2000) Two novel flagellar components and H-NS are involved in the motor function of *Escherichia coli*. J Mol Biol 303(3):371–382
- Liu H, Wang G, Zhu D, Pan G (2012) Improvement of hydrogen production by transposon-mutagenized strain of *Pantoea* agglomerans BH18. Int J Hydrog Energy 37(10):8282–8287
- Ma C, Guo L, Yang H (2012a) Improved photo—hydrogen production by transposon mutant of *Rhodobacter capsulatus* with reduced pigment. Int J Hydrog Energy 37(17):12229–12233



- Ma Q, Fonseca A, Liu W, Fields AT, Pimsler ML, Spindola AF, Tarone AM, Crippen TL, Tomberlin JK, Wood TK (2012b) Proteus mirabilis interkingdom swarming signals attract blow flies. ISME J 6(7):1356–1366
- Maeda T, Sanchez-Torres V, Wood TK (2007) Enhanced hydrogen production from glucose by metabolically engineered *Escherichia coli*. Appl Microbiol Biotechnol 77:879–890
- Maeda T, Sanchez-Torres V, Wood TK (2008a) Metabolic engineering to enhance bacterial hydrogen production. Microb Biotechnol 1(1):30–39
- Maeda T, Sanchez-Torres V, Wood TK (2008b) Protein engineering of hydrogenase 3 to enhance hydrogen production. Appl Microbiol Biotechnol 79(1):77–86
- Maeda T, Yoshimura T, Shimazu T, Shirai Y, Ogawa HI (2009) Enhanced production of lactic acid with reducing excess sludge by lactate fermentation. J Hazard Mater 168(2–3):656–663
- Mazumdar S, Blankschien DM, Clomburg MJ, Gonzalez R (2013) Efficient synthesis of L-lactic acid from glycerol by metabolically engineered *Escherichia coli*. Microb Cell Factories 12:7
- Mohd Yusoff MZ, Hashiguchi Y, Maeda T, Wood TK (2013) Four products from *Escherichia coli* pseudogenes increase hydrogen production. Biochem Biophys Res Commun 439(4):576–579
- Murarka A, Dharmadi Y, Yazdani SS, Gonzalez R (2008) Fermentative utilization of glycerol by *Escherichia coli* and its implications for the production of fuels and chemicals. Appl Environ Microbiol 74(4): 1124–1135
- Nakata PA (2002) The generation of a transposon-mutagenized Burkeholderia glumae library to isolate novel mutants. Plant Sci 162(2):267–271
- Nobelmann B, Lengeler JW (1995) Sequence of the *gat* operon for galactitol utilization from a wild-type strain EC3132 of *Escherichia coli*. Biochim Biophys Acta 1262(1):69–72
- Nobelmann B, Lengeler JW (1996) Molecular analysis of the gat genes from Escherichia coli and of their roles in galactitol transport and metabolism. J Bacteriol 178(23):6790–6795
- Pannekoek H, Hille J, Noordermeer I (1980) Relief of polarity caused by transposon Tn5: application in mapping a cloned region of the *Escherichia coli uvrB* locus essential for UV resistance. Gene 12(1–2):51–61
- Paul K, Nieto V, Carlquist WC, Blair DF, Harshey RM (2010) The c-di-GMP binding protein YcgR controls flagellar motor direction and speed to affect chemotaxis by a "backstop brake" mechanism. Mol Cell 38(1):128–139
- Poladyan A, Avagyan A, Vassilian A, Trchounian A (2013) Oxidative and reductive routes of glycerol and glucose fermentation by Escherichia coli batch cultures and their regulation by oxidizing and reducing reagents at different pHs. Curr Microbiol 66(1):49–55
- Reizer J, Ramseier TM, Reizer A, Charbit A, Saier MH Jr (1996) Novel phosphotransferase genes revealed by bacterial genome sequencing: a gene cluster encoding a putative N-acetylgalactosamine metabolic pathway in *Escherichia coli*. Microbiology 142(Pt 2):231–250

- Riley M, Abe T, Arnaud MB, Berlyn MK, Blattner FR, Chaudhuri RR, Glasner JD, Horiuchi T, Keseler IM, Kosuge T, Mori H, Perna NT, Plunkett G 3rd, Rudd KE, Serres MH, Thomas GH, Thomson NR, Wishart D, Wanner BL (2006) *Escherichia coli* K-12: a cooperatively developed annotation snapshot-2005. Nucleic Acids Res 34(1):1–9
- Saikusa T, Rhee H-I, Watanabe K, Murata K, Kimura A (1987) Metabolism of 2-oxoaldehydes in bacteria: purification and characterization of methylglyoxal reductase from *Escherichia coli*. Agric Biol Chem 51(7):1893–1899
- Sanchez-Torres V, Maeda T, Wood TK (2009) Protein engineering of the transcriptional activator FhlA to enhance hydrogen production in *Escherichia coli*. Appl Environ Microbiol 75(17):5639–5646
- Sanchez-Torres V, Mohd Yusoff MZ, Nakano C, Maeda T, Ogawa HI, Wood TK (2013) Influence of *Escherichia coli* hydrogenases on hydrogen fermentation from glycerol. Int J Hydrog Energy 38(10): 3905–3912
- Shams Yazdani S, Gonzalez R (2008) Engineering *Escherichia coli* for the efficient conversion of glycerol to ethanol and co-products. Metab Eng 10(6):340–351
- Škunca N, Bošnjak M, Kriško A, Panov P, Džeroski S, Šmuc T, Supek F (2013) Phyletic profiling with cliques of orthologs is enhanced by signatures of paralogy relationships. PLoS Comput Biol 9(1): e1002852
- Tokumoto H, Tanaka M (2012) Novel anaerobic digestion induced by bacterial components for value-added byproducts from high-loading glycerol. Bioresour Technol 107:327–332
- Tran KT, Maeda T, Wood TK (2014) Metabolic engineering of Escherichia coli to enhance hydrogen production from glycerol. Appl Microbiol Biotechnol 98(10):4757–4770
- Trchounian K, Sanchez-Torres V, Wood TK, Trchounian A (2011) Escherichia coli hydrogenase activity and H₂ production under glycerol fermentation at a low pH. Int J Hydrog Energy 36(7): 4323–4331
- Trinh CT, Srienc F (2009) Metabolic engineering of Escherichia coli for efficient conversion of glycerol to ethanol. Appl Environ Microbiol 75(21):6696–6705
- Truniger V, Boos W (1994) Mapping and cloning of *gldA*, the structural gene of the *Escherichia coli* glycerol dehydrogenase. J Bacteriol 176:1796–1800
- Wheeler D, Bhagwat M (2007) BLAST QuickStart: example-driven web-based BLAST tutorial. In: Bergman NH (ed) Comparative genomics: volumes 1 and 2. Humana Press Inc, Totowa
- Yamane T (1967) Statistics, an introductory analysis. Harper and Row, New York
- Yang F, Hanna MA, Sun R (2012) Value-added uses for crude glycerol-a byproduct of biodiesel production. Biotechnol Biofuels 5:13
- Zhang X, Shanmugam KT, Ingram LO (2010) Fermentation of glycerol to succinate by metabolically engineered strains of *Escherichia coli*. Appl Environ Microbiol 76(8):2397–2401
- Zhou J, Rudd KE (2013) EcoGene 3.0. Nucleic Acids Res 41(Database issue):D613–D624

